



# COMMUNITY BOARD FEEDBACK PACKAGE

Please review this application and provide the required feedback.

# **DINING OUT NYC**

## **COMMUNITY BOARD RECOMMENDATION FORM**

This form is to be used by community boards during the cafe review process. Any comments from the community board should be recorded on this form and submitted to NYC DOT. For information pertaining to specific cafe design requirements, visit the Dining Out NYC website for program legislation, rules, and Setup Guides.

Business Name:	GREEN 84 LLC				
Cafe Address: 1619 2ND AVE, NEW YORK, NY, 10028					
Application Number: 20240728010007					
CB Review Deadlin NYCDOT Internal Use Only	ne (on date or next bus	siness day): 07/	06/2025		
Sidewalk Cafe Setup Feedback: Community Board chooses to WAIVE review					
Comments related to	the cafe's <b>phyśical footpri</b>	int and dimensions	3:		
Comments related to	pedestrian flow (i.e., visbil	lity, safety , potenti	al crowding):		
Comments related to	potential conflicts with <b>ex</b> i	<b>isting curb use</b> (i.e	, planters, bike racks, bus sto	ops):	
Please check one of the above application:	ne recommendations below	, either <b>approval</b> , <b>d</b>	enial, or approval with modif	ications relating to	
Community Board	l recommends approval		Community Board recomm	nends <b>denial</b>	
Community Board	d recommends <b>approval w</b> /	modifications			
Recommended modi	fications (only if approved	w/ modifications):			
Applicant acknowledges and agrees to modifications relating to the above referenced application					
Applicant acknowledges <b>BUT</b> does <b>NOT</b> agree with modifications relating to the above referenced application. If this box is checked, please provide NYC DOT with documentation of such agreement for NYC DOT's consideration.					

## **RESTAURANT DETAILS**

## Food Service Establishment Permit(FSEP)

FSEP#: 50077890

Expiration Date: 05/31/2025 DOHMH Status: CURRENT

Business Legal Name: GREEN 84 LLC Assumed Name: GREEN KITCHEN

Business Address: 1619 2ND AVE, NEW YORK, NY 10028

Venue Type: Diner

Last updated from DOHMH: 02/25/2025

#### **Restaurant Information**

Entity Type: Limited Liability Corporation (LLC)

Phone: (917) 890-2027

Email Address: kellymlk136@GMAIL.COM

DOS Information
DOS ID#: 5202107

Process Name: THE LLC

DOS Address: 1203 RIVER ROAD, APARTMENT 9B, EDGEWATER, New Jersey 07020

## **NYS Liquor Authority Information**

NYSLA Serial No: 034022114490

License Type: On-Premises

Name of License: ARIS KASIMIS

Title of Representative: LLC MEMBER

Name of Certificate Holder: GREEN 84 LLC

#### **Business hours**

Sun:9:00 AM- 11:00 PM

Mon:9:00 AM- 11:00 PM

Tues:9:00 AM- 11:00 PM

Wed:9:00 AM- 11:00 PM

Thurs:9:00 AM- 11:00 PM


Fri:9:00 AM- 11:00 PM

Sat:9:00 AM- 11:00 PM









## SECTION 1: Site Plan

- This Site Plan form is required to be uploaded in the "Sidewalk Site Plan" field of your online application.
- Refer to the How to Apply page in the Dining Out NYC website for more information about the application process.

# - Clear path requirement for your sidewalk cafe can be found by identifying your corridor type on the DOT's Pedestrian Mobility Plan Pedestrian Demand Map on Open Data.

# C1- Global Corridor (12 feet Clear Path)

C2- Regional Corridor (10 feet Clear Path)

C3- Neighborhood Corridor (8 feet Clear Path)

C4- Community Connector (8 feet Clear Path)

C5- Baseline Street (8 feet Clear Path)

#### Setup Area Identification:

Please check this box if you plan to have outdoor dining located within private property. If so, indicate the property line in the site plan drawing below.

Please check this box if all or part of your sidewalk cafe is in a sidewalk widening area, developed pursuant to the NYC Zoning Resolution. If so, indicate the property line in the site plan drawing below.







# Sidewalk Cafe Site Plan Form

**Applicant Name:** 

**GREEN 84 LLC** 

Restaurant Name:

Green Kitchen

**FSEP Number:** 

<sub>r:</sub> 50077890

#### **Drawing Requirements**

# Food service establishment frontage shown by:

- Line representing space occupied in building
- Labels

#### Street names:

· Labels on each street

#### Sidewalk shown as:

- Line representing street curb
- Width measured from building line to curb line

#### Primary building entrance shown as:

- Label
- Distance from proposed setup

#### Cafe perimeter shown as:

- Line
- Length and width
- (Dashed line) representing Private Property Line

# Set-up furniture (tables, chairs, etc.) shown as:

 Lines or symbols at approximate location within setup

#### Sidewalk elements or objects shown as:

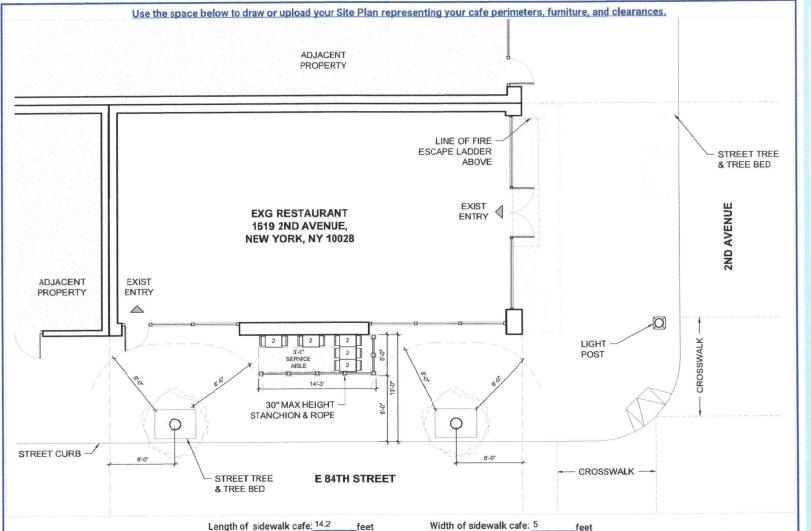
- Lines or symbols
- Labels
- · Distance from cafe perimeter

#### Utility coverings shown as:

 Symbols representing the approximate shape of the covering within the setup

MANHOLE COVER

IN UTILITY COVERING




ESYST

## SECTION 2: Required Clearances

- · Please provide distances from the following objects.
- Only provide a distance if the listed object is within 15 feet of your proposed setup.
- Leave box blank if not applicable.
- Refer to the Setup Guides in the Dining Out NYC website for more information regarding clearances.

Elements with minimum 15 feet clearance from sidewalk cafe:					
S01- Subway Stair: Open End	feet				
Elements with minimum 10 feet	clearance from si	dewalk cafe:			
S02- Subway Elevator Entrance	feet	S04- MTA Curb Cut	feet		
S03- Exhaust Duct	feet	S05- FDNY Curb Cut	feet		
Elements with minimum 8 feet cl	learance from sid	ewalk cafe:			
S06-Street Tree Bed	8 feet	S13- Newsstand	feet		
S07- Mailbox	feet	S14- Streetlight	feet		
S08- LinkNYC Kiosk	feet	S15- Bus Stop Pole	feet		
S09- Wayfinding Kiosk	feet	S16- Fire Hydrant	feet		
S10- E-charging Station	feet	S17- Bus Stop Shelter	feet		
S11- Parking Meter	feet	S18- Traffic Signal	feet		
S12- Select Bus Service Fare Machine	feet				
Elements with minimum 5 feet cl	earance from sid	ewalk cafe:			
S19- CitiBike/Bike Share Station	feet	S24- Emergency Exit Hatch	feet		
S20- Bike Corral	feet	S25- Subway Stair: Closed End	feet		
S21-Micromobility Station	feet	S26- Subway Elevator: Non-Entry	feet		
S22- Primary Building Entrance	feet	S27- Siamese Connection	feet		
S23- Curb Cut	feet				
Elements with minimum 3 feet cl	earance from sid	ewalk cafe:			
S28- Elevated Train Infrastructure	efeet				
S29-Transformer Vault	feet				
Elements with minimum 1 foot 6 inches clearance from sidewalk cafe elements:					
S30- Vent Infrastructure	inches				





## SECTION 3: Material Requirements

- Please indicate which of the following materials will be part of your sidewalk cafe by checking the box next
  to the category. If applicable, please confirm the materials comply with the Dining Out NYC requirements by
  checking the box next to the associated requirement.
  - Refer to the Setup Guides in the Dining Out NYC website for more information regarding materials.

Materials Checklist:				
*Required*				
Perimeter Demarcation				
Perimeter demarcation must be clear and visible by using a lightweight and removable self-supporting base wall, railing, planter, fence, or stanchion and rope.				
Maximum height is 2 feet 6 inches (excluding planting(s)).				
Not affixed to the sidewalk.				
*Optional- Only check the material categories you intend to use in your sidewalk cafe*				
■ Furnishings				
Lightweight and easily movable.				
Not affixed to the sidewalk.				
Awnings (Physically attached to the building)				
Minimum 8 feet height from the ground and does not exceed 10 feet height.				
Easily removable, comprised of fire-grade and wind resistant materials.				
Does not extend beyond the perimeter of the sidewalk cafe.				
Complies with the New York City Building Code and the requirements of the Landmarks Preservation Commission, as applicable.				
Overhead Coverings/ Umbrellas				
Minimum 7 feet height from the ground and does not exceed 10 feet height.				
Easily removable, comprised of fire-grade and wind resistant materials.				
Does not extend beyond the perimeter of the sidewalk cafe.				
The umbrella/overhead covering has a weighted base and any supports are not affixed to the sidewalk.				
Any support structures are of sufficient size and strength, made of durable materials, and free of defects.				
Lighting and Electrical Connections				
Any lighting is outdoor rated, properly secured, and lightweight.				
Connection is directly connected to ground floor restaurant's power source and within the perimeter of the cafe.				
Does not extend beyond the perimeter of the sidewalk cafe.				
Does not exceed 10 feet in height.				
Not attached to any City property, including street trees.				
Electrical work complies with the applicable requirements set forth in the DOT's rules and the New York City Electrical Code.				

Please check this box if you are submitting additional documents for review. Documents may include technical

drawings prepared by a licensed professional.

#### SECTION 1: Site Plan

- This Site Plan form is required to be uploaded in the "Sidewalk Site Plan" field of your online application.
- · Refer to the How to Apply page in the Dining Out NYC website for more information about the application process.

# Identify Clear Path Requirements:

- Clear path requirement for your sidewalk cafe can be found by identifying your corridor type on the DOT's Pedestrian Mobility Plan Pedestrian Demand Map on Open Data.
- C1- Global Corridor (12 feet Clear Path)
- C2- Regional Corridor (10 feet Clear Path)
- C3- Neighborhood Corridor (8 feet Clear Path)
  C4- Community Connector (8 feet Clear Path)
- C5- Baseline Street (8 feet Clear Path)

#### Setup Area Identification:

- Please check this box if you plan to have outdoor dining located within private property. If so, indicate the property line in the site plan drawing below.
- Please check this box if all or part of your sidewalk cafe is in a sidewalk widening area, developed pursuant to the NYC Zoning Resolution. If so, indicate the property line in the site plan drawing below.





Mayar

Ydans Rodriguez

## Sidewalk Cafe Site Plan Form

**Applicant Name:** 

**GREEN 84 LLC** 

Restaurant Name:

Green Kitchen

**FSEP Number:** 

50077890

#### **Drawing Requirements**

# Food service establishment frontage shown by:

- Line representing space occupied in building
- Labels

#### Street names:

· Labels on each street

#### Sidewalk shown as:

- Line representing street curb
- Width measured from building line to curb line

#### Primary building entrance shown as:

- Laha
- Distance from proposed setup

#### Cafe perimeter shown as:

- Line
- · Length and width
- (Dashed line) representing Private Property Line

# Set-up furniture (tables, chairs, etc.) shown as:

 Lines or symbols at approximate location within setup

#### Sidewalk elements or objects shown as:

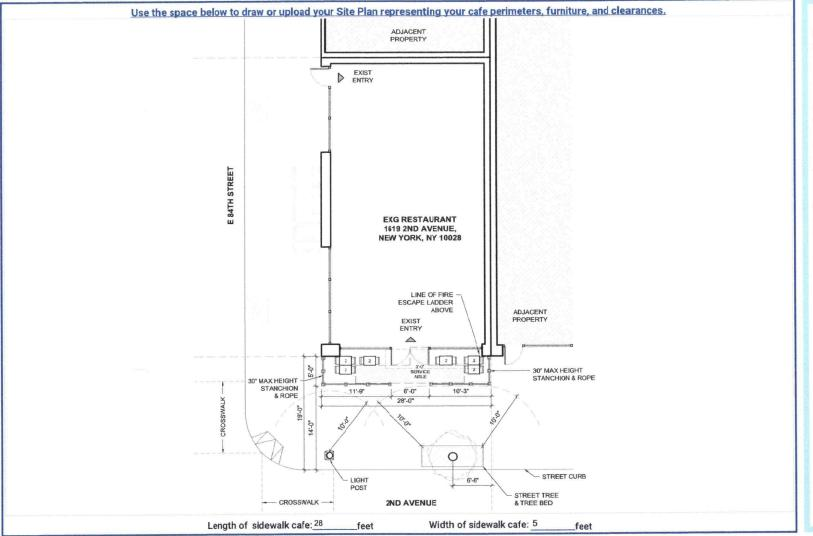
- Lines or symbols
- Labels
- Distance from cafe perimeter

#### Utility coverings shown as:

 Symbols representing the approximate shape of the covering within the setup

Q MANHOLE COVER

M UTILITY COVERING

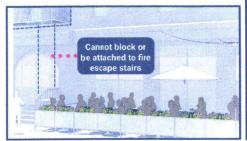


Ind Ave

## SECTION 2: Required Clearances

- · Please provide distances from the following objects.
- Only provide a distance if the listed object is within 15 feet of your proposed setup.
- · Leave box blank if not applicable.
- Refer to the Setup Guides in the Dining Out NYC website for more information regarding clearances.

Elements with minimum 15 feet clearance from sidewalk cafe:						
S01- Subway Stair: Open Endfeet						
Elements with minimum 10 feet clearance from sidewalk cafe:						
S02- Subway Elevator Entrance	feet	S04- MTA Curb Cut	feet			
S03-Exhaust Duct	feet	S05- FDNY Curb Cut	feet			
Elements with minimum 8 feet clearance from sidewalk cafe:						
S06- Street Tree Bed	10 feet	S13- Newsstand	feet			
S07- Mailbox	feet	S14- Streetlight	10 feet			
S08- LinkNYC Kiosk	feet	S15- Bus Stop Pole	feet			
S09- Wayfinding Kiosk	feet	S16- Fire Hydrant	feet			
S10- E-charging Station	feet	S17- Bus Stop Shelter	feet			
S11- Parking Meter	feet	S18- Traffic Signal	feet			
S12- Select Bus Service Fare Machine	feet					
Elements with minimum 5 feet clearance from sidewalk cafe:						
S19- CitiBike/Bike Share Station	feet	S24- Emergency Exit Hatch	feet			
S20- Bike Corral	feet	S25- Subway Stair: Closed End	feet			
S21- Micromobility Station	feet	S26- Subway Elevator: Non-Entry	feet			
S22- Primary Building Entrance	feet	S27- Siamese Connection	feet			
S23-Curb Cut	feet					
Elements with minimum 3 feet cl	earance from sid	ewalk cafe:				
S28- Elevated Train Infrastructure	e feet					
S29-Transformer Vault	feet					
Elements with minimum 1 foot 6 inches clearance from sidewalk cafe elements:						
S30- Vent Infrastructure	inches					



## **SECTION 3: Material Requirements**

- Please indicate which of the following materials will be part of your sidewalk cafe by checking the box next
  to the category. If applicable, please confirm the materials comply with the Dining Out NYC requirements by
  checking the box next to the associated requirement.
  - Refer to the Setup Guides in the Dining Out NYC website for more information regarding materials.

Materials Checklist:
*Required*
Perimeter Demarcation
Perimeter demarcation must be clear and visible by using a lightweight and removable self-supporting base wall, railing, planter, fence, or stanchion and rope.
<ul><li>Maximum height is 2 feet 6 inches (excluding planting(s)).</li><li>Not affixed to the sidewalk.</li></ul>
*Optional- Only check the material categories you intend to use in your sidewalk cafe*
■ Furnishings
Lightweight and easily movable.
Not affixed to the sidewalk.
Awnings (Physically attached to the building)
Minimum 8 feet height from the ground and does not exceed 10 feet height.
Easily removable, comprised of fire-grade and wind resistant materials.
Does not extend beyond the perimeter of the sidewalk cafe.
Complies with the New York City Building Code and the requirements of the Landmarks Preservation Commission, as applicable.
Overhead Coverings/ Umbrellas
Minimum 7 feet height from the ground and does not exceed 10 feet height.
Easily removable, comprised of fire-grade and wind resistant materials.
Does not extend beyond the perimeter of the sidewalk cafe.
The umbrella/overhead covering has a weighted base and any supports are not affixed to the sidewalk.
Any support structures are of sufficient size and strength, made of durable materials, and free of defects.
Lighting and Electrical Connections
Any lighting is outdoor rated, properly secured, and lightweight.
Connection is directly connected to ground floor restaurant's power source and within the perimeter of the cafe.
Does not extend beyond the perimeter of the sidewalk cafe.
Does not exceed 10 feet in height.
Not attached to any City property, including street trees.
Electrical work complies with the applicable requirements set forth in the DOT's rules and the New York City Electrical Code.

Please check this box if you are submitting additional documents for review. Documents may include technical

drawings prepared by a licensed professional.